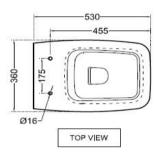
XQS-WHT-43951UF Artize SPECIFICATION DATA SHEET PRODUCT DETAILS Artize Manufacturer : Type: Wall hung WC (water closet) Xquisite Range Flush valves Regular, Dual & I Flush advantages Colour: White Material: Ceramic - Vitreous China Vertical BOM doc.NO. ASW/03/2018/11 Outlet Internal diameter of inlet hole \emptyset 55 + 2 - 1 mm Technical Details: External diameter of outlet hole Ø 100 +5 -2 mm

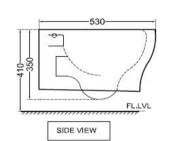
ARTICLE NAME: WALL HUNG WC

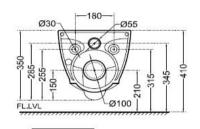




TECHNICAL DIMENSIONS







BACK VIEW

ALL DIMENSIONS ARE IN MM. (TOLERANCE ± 5 MM)

| PRODUCT DIMENSIONS | | | | USP | | | |
|----------------------------|------------|-------------|-----------------|-----------------------------|--|--|--|
| Length (mm) | Width (mm) | Height (mm) | Net weight (kg) | | | | |
| 360 | 530 | 350 | 20.0 | Open Rim WC | | | |
| ACCESSORIES PROVIDED | | | | | | | |
| UF soft close seat cover | | | | XQS-WHT-43101 | | | |
| Fixing kit | | | | LES-WHT-1206 | | | |
| ACCESSORIES RECOMMENDED | | | | | | | |
| Rag bolt | | | | ZPS-SNS-RB07 | | | |
| Concealed cistern model no | | | | JCS-WHT-2400S,2400FS,2400WS | | | |





CARE AND CLEANING GUIDELINES

- * Vitreous china sanitary ware products are fragile in nature and need to be handled with care (to avoid personal injury) at all times during its storage, handling, installation and use thereafter.
- \bigstar The product is heavy and it is recommended that two persons hold it while it is being fixed.
- ★ Carefully inspect the new product for damage before installation.
- ★ Risk of product damage. Over tightening may cause breakage or chipping of vitreous china.
- \bigstar Risk of external leakage. Do not lift or rock the bowl after placement.
- ★ Always test your cleaning solution on an inconspicuous area on the product before applying it to the entire surface.
- ★ Do not allow cleaners to sit or soak on the product.

Compliance: EN 997 :2012+A1:2015

- ★ Use a soft, dampened sponge or cloth to clean. Never use abrasive material like a bristle brush or scouring pad.
- \bigstar Wipe surfaces clean and rinse completely with water immediately after applying cleaners.
- ★ Clean Chrome, stainless steel surfaces once a week. Do not use cleaners containing chloride on chrome, stainless steel. If used, rinse the surface immediately to prevent corrosion.
- ★ Wherever chrome plating is used on the products, use only warm water to clean and then dry with a soft cloth.

CERTIFICATION

C€

| PACKAGING DETAIL | | | | LOADING PALLET DETAIL | | | | |
|------------------|------------|---------------|------------------|-----------------------|------------|-------------|------------------------|--|
| Length (mm) | Width (mm) | Height (mm) | Gross Weight(kg) | Length (mm) | Width (mm) | Height (mm) | No of pieces on pallet | |
| 380 | 560 | 440 | 26.0 | 1140 | 1140 | 2285 | 16 | |
| | JP UP | | | | | | | |
| Prepared By | | Controlled By | | Verified By | | Approved By | | |
| la | | | | | la I | | | |

| Prepared By | | Controlled By | | Verified By | | Approved By | | |
|------------------|---|-----------------|---|--------------------|-------|-------------------|------|------|
| Designer | | Quality control | | Product Manager | | Sanitaryware Head | | |
| Date | | | | | | | | |
| Revision/Version | 1 | | • | Plotter Updated on | Month | 22-Aug | Year | 2019 |